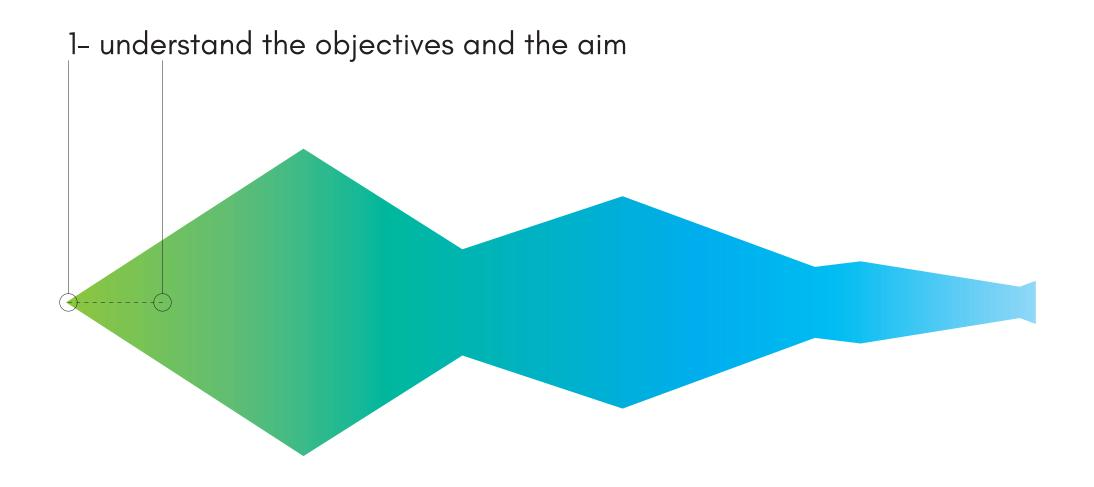
Workshop Design your Product

MSc LDM 1

This workshop of 12 hours is divided in two sessions: <u>08/12</u> 09h30-12h30 and 14H00-17h00 <u>15/12</u> 09h30-12h30 and 14H00-17h00

During this workshop, you will discover different steps corresponding to a creation of element that help you to show the process of creation of your project and to make it intelligible.



08/12 09h30 ---- 10h30

- Presentation and introduction to workshop
- A brief history of Design with examples

10h30 ---- 10h45

Explanation of the rules of workshop
Composition of the team and pickup constrain
(7 team of 4 and 1 team of 5)

Each team have to pickup one constrain by category :

- WHO
- WHEN
- WHERE
- MATERIAL

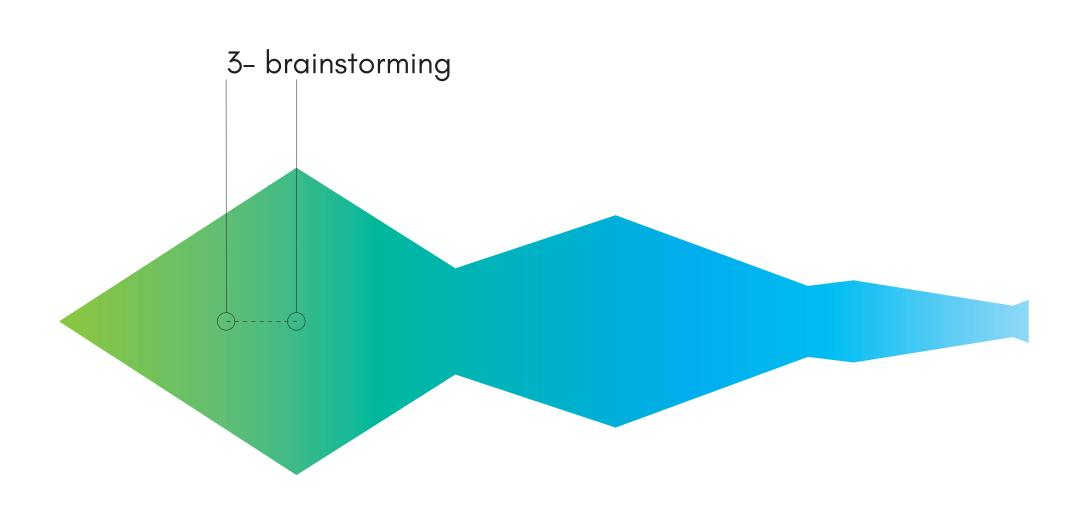
This constrains combine together should be use to imagine an object in the universe of luxury that answer to a precise function: COMMUNICATE



10h45 ---- 11h45

Looking for inspiration, technological watch, state of the art (material, object, post, movies, book, space, pictures...).

Each team will have a web page to fill during the workshop with the different elements ask.



11h15 ---- 12h00

Using the references that you have collect and following your constrains, find a maximum of ideas. You can express it with words, sentences, quick sketches... but 1 idea / 1 paper

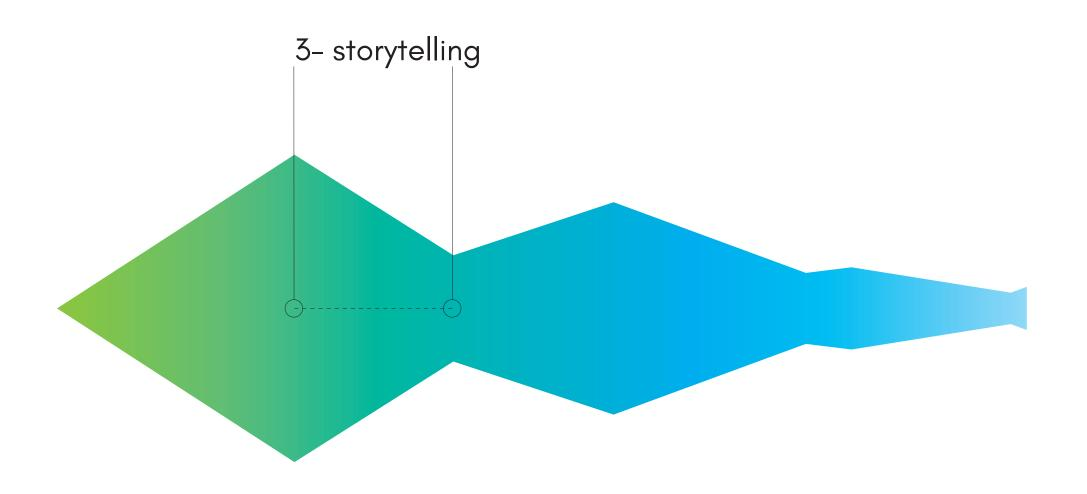
After this brainstorm, you will select two of your ideas and summarize each of them with a project paper.

12h00 ---- 12h30

You will exchange your two ideas with other group in a quick meeting (3x 10min).

Questions / comments

Example: Team of 4 (1) 1-> 2 and 3 2 -> 4 and 5 3 -> 6 and 7 4 -> 8



14h00 ---- 15h00

Find a title and write a text that will define your context in regards to your constrains.

The type and the ton of the texte will be like a pastiche (newspaper article, blog post, extract of a book, commercial...).

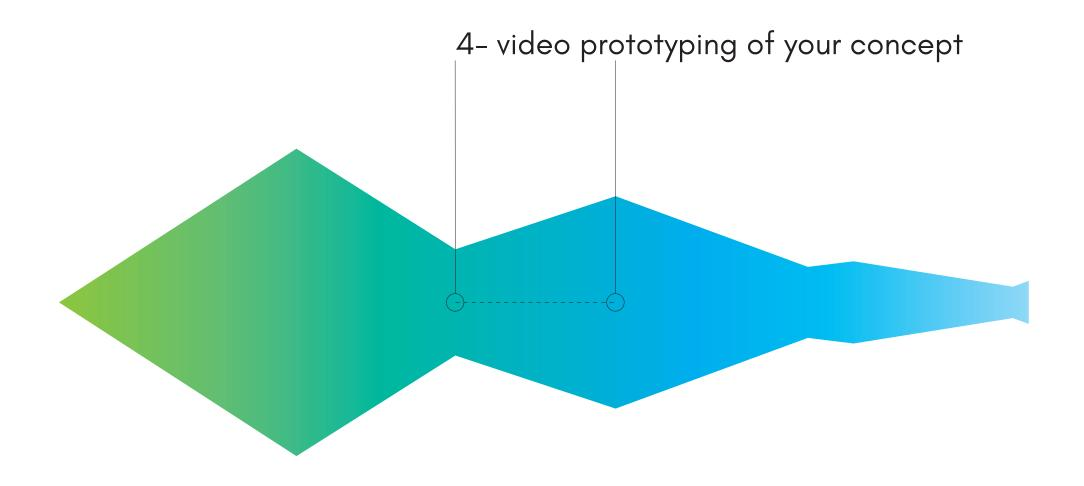
In parallal, create or find a reference image that will suit to your text.

15h00 ---- 15h45

Each team will read their text and present their research.

Exchange / comment

5m / team



For next friday

Vidéo prototyping

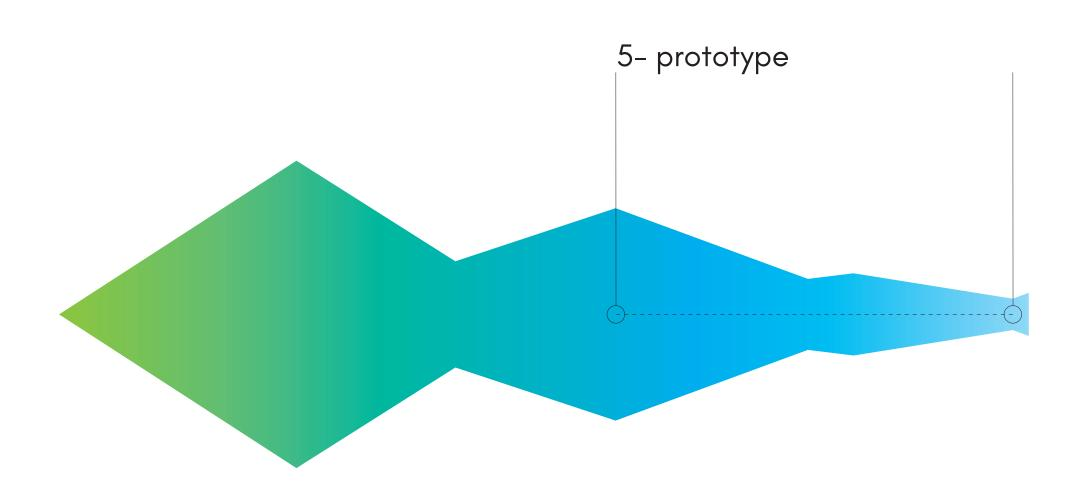
Make a short video (1m-1m30 max) that illustrate your concept and the context of your object in progress. The video doesn't necessary have to show the object it self but more it use.

Learn how to protype your idea under a visual shape.

15/12 9h00-10h00

Every team will project their video.

Comments / exchange.




10h00-16h00

Creation of a model (scale 1 if you can). This model of your object will allow us to manipulate it and understand it use.

You should select the different material of you object, simulate them and find a sample of it.

Use material that you will collect (cardboard, fabric, paper...).



16h00 - 17h00

References Title Picture (ref) Text Video Model of the object

(5min / team + 2min / questions-comments)